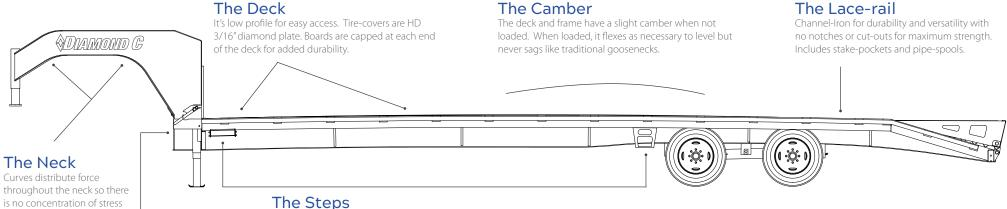
ENGINEERED TO DELIVER

DIAMOND C



U.S. Patent Protected



The retractable front deck steps solve the common issue of traditional front deck steps being bent in low clearance situations.

The mid-deck side turn signal step makes for easy access when equipment is loaded.

The Box

It's big and roomy. The lid is curved for added rigidity and gas spring assisted for easy operation.

The I-Beams

We engineer the beams, optimize them, and build them for each trailer configuration just like semi trailer manufacturers have been for decades.

Our I-beam frames are taller, stronger, and lighter than your neighbor's. 14-18" tall. Standard steel bends at 36 ksi. Our beams are built using steel rated at 50 ksi minimum.

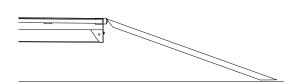
Tail Options

Straight Deck

in corners like traditional

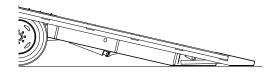
goosenecks.

With 8' slide-in ramps. Single piece bumper with light protection.



12' Hydraulic Dovetail

12' long with easy to climb, 12.5 degree approach angle. Blackwood rubber-infused runners for traction. Automatic latch for easy operation. Includes wireless remote control.





Sealed Wiring Harness

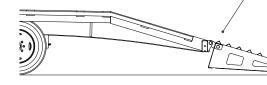


LED Lights



MAX Ramps

44" wide ramps for MAX versatility. 50 ksi steel ramp frames X 4 frames per ramp for MAX strength. HD Spring loaded for easy lifting from deck and from ground.



MAX Hinges

The two point ramp hinges are concealed and protected inside of the ramp bodies, not exposed on the bumper like most. Our hinges transfer the force of the load into the knees of the ramps to prevent the back of the trailer from sagging and the ramps from kicking up when loading heavy equipment. For safe, stable loading.



Powder Coating Finish



Warranty Quality & Workmanship







